Х

sagemax®

Sagemax experience

NexxZr T Multi monolithic by Dr. Mina Magdy NexxZr T Multi monolithic by Dr. Mina Magdy

Sagemax experience

Initial situation



One week after dental trauma of teeth 41 - 43.



Placement of two implants.

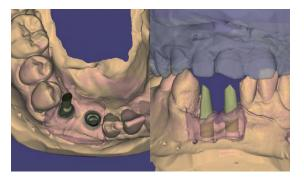


Three months after the trauma.

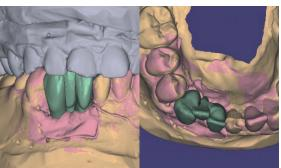


PMMA try-in and temporary restoration.

Design of the restoration

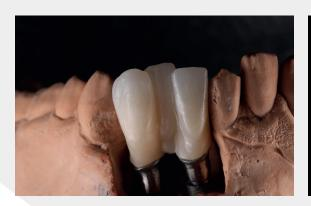


Scanned models and abutments.



Monolithic design of the 3-unit bridge.

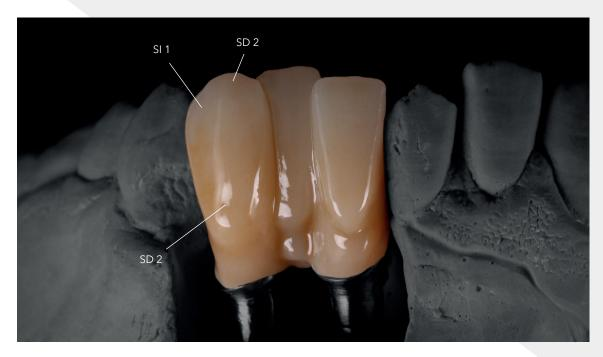
Fabrication of the restoration





Fabrication of the 3-unit bridge from NexxZr T Multi A2.

Restoration ready for staining and glazing.



Stained and glazed with IPS Ivocolor (Co. Ivoclar).



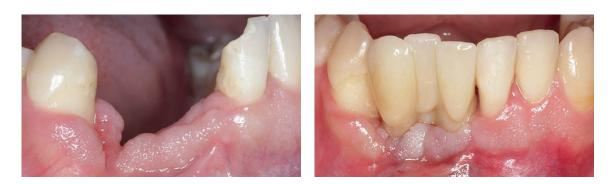
Harmonious shape of the restoration.



Finished restoration on the model.

Finished NexxZr T Multi restoration

Final result



Before.

After.



The restoration blends in harmoniously with the surrounding oral situation.



Dental designers

Dr. Mina Magdy Dentist, Egypt

Technical Lab Magdy Selim drminamagdyselim



Dr. Fady Sameh Dentist, Egypt

Contact us info@sagemax.com

sagemax.com



Follow us