




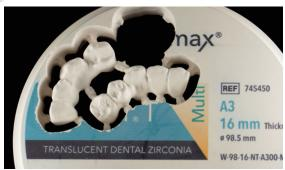
# NexxZr T Multi infiltrated by Andrea Dalla Costa

# Sagemax experience

#### Framework



Positioning in the disc.



Milled restorations from NexxZr T Multi A3.



Seperation and rough grinding.



Customized texture.

#### Infiltration



Slightly intensify the marginal area with NexxZr T Coloring Liquid A2.



Homogenize the transition area between dentin and incisal with NexxZr Effect Coloring Liquid Incisal Enhancer.



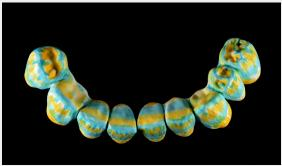
Slight increase in chroma in the incisal area with NexxZr T Coloring Liquid A1.



Indication of the mamelon structure with NexxZr Effect Coloring Liquid Brown.



Coloring of the incisal edge with NexxZr Effect Coloring Liquid Grey.



Completion of the infiltration.

## Finishing



Optical appearance after sintering.



 ${\sf Glaze\ with\ NexxZr\ Glaze\ Spray}.$ 





Homogeneous uniform surface gloss on the entire restoration.



## Final result



Restorations after cementation.



Excellent integration into the surrounding oral cavity.

# Dental designer



Andrea Dalla Costa Dental Technician, Italy

Andrea Dalla Costa

info@sagemax.com

@sagemax.official







